SCip Palm Button

STPB-1 **Installation guide**



For use with:



Universal Receiver





SCD[™] series SCD mini[™] series

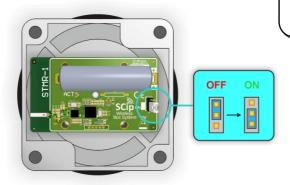
- Extended battery life
- Two way communication
- Wide operating temperature range
- No electro-mechanical contacts
- Robust and waterproof IP 65 rated ABS enclosure for industrial environments



ACTIVATION

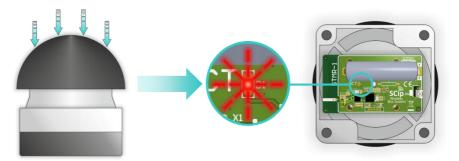
1. Remove the cover and move jumper from "OFF" to "ON" to enable power

The product has an internal battery that must be enabled before use.



2. Push the button to verify that the unit is operational:

The red LED will flash 3 times.



3. Assemble and continue to...

..Next page:

Add the Palm Button to a Universal Receiver

Or

..Back page:

Add the Palm Button to a Speed Commander Door (SCD/SCD Mini)

D)↔(ADD TO A UNIVERSAL RECEIVER

How to pair the Palm Button with a Universal Receiver:



1. Activate programming mode





Press setup/reset once

For pairing with a SCD/SCD mini

- See next page →

For further information please refer to the <u>Universal</u> Receiver manual.

2. Select output





Press setup/reset multiple times to select the desired output

Icon description:



Single press



Press and hold for more than 1 second



Press and hold for more than 10 seconds



Press to step one or more



Internal beeper audible feedback



Lamp flashing



Lamp lit



Activate SCip client

3. Add





Activate the device to add to the selected output

4. Deactivate programming mode



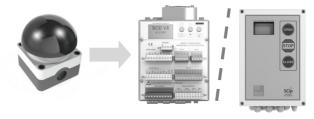


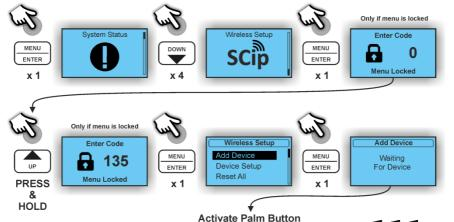


Press setup/reset multiple times to select the ! LED (Or wait approx. 30 seconds)

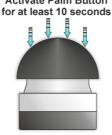
D)↔(■ ADD TO A SCD OR SCD MINI

How to pair the Palm Button with en <u>SCD</u> or <u>SCD mini</u>:





For further information about functionality etc. please refer to the SCD / SCD Mini installation guide.



PAIRED
Palm Button
Serial: xxxxxx

Technical data:

Range (indoor)	15m
Network type/frequence:	2.4GHz ISM band
Temperature range:	-20 to +40°C
Power supply	Battery, Lithium 3.6V (AA/FR6)
Ingress protection class:	65
Dimensions:	Outer dimensioner: 135 x 68 x 80mm (H x B x D) Mounting holes:
	6 x 4.3mm (slot) - for further details please see the bottom of the product